

acu.edu.au



Students

Total enrolments 2020 33,098

Commencing **37%** 12,121 Continuing **63%** 20,977

Enrolments by course level

Undergraduate **79%** 26,013

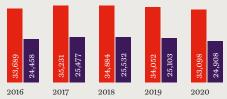
Postgraduate 19% 6,213

Non-award **3%** 872

Enrolments by faculty and directorate

| all cottol acc | |
|----------------------------------|--------|
| Education and arts | 10,620 |
| Health sciences | 16,876 |
| Law and business | 3,342 |
| Theology and philosophy | 1,159 |
| Global and education pathways | 839 |
| Research services | 262 |

Student enrolments



EFTSL: Equivalent Full-Time Student Load. Enrolment figures are based on course headcount.

HeadcountEFTSL

Student profile

Enrolments by citizenship

Domestic **87%** 28,786 International **13%** 4,312

Enrolments by gender



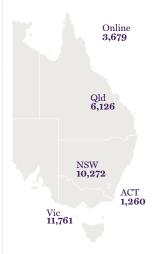
Female **74%**



Male **26%**

Unspecified **0.1%**

Enrolments by location



Enrolments by equity group¹

| Aboriginal and Torres Strait Islander | 1.7% | 493 |
|---------------------------------------|-------|-------|
| Low socio-economic status students | 12.1% | 3,497 |
| Students with a disability | 6.7% | 1,937 |

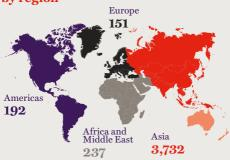
¹ Proportion based on domestic enrolments.

Global engagement

ACU has more than **200** partner universities on six continents, community engagement opportunities around the globe, and a campus in Rome, Italy. Students from **101** countries choose to study at ACU.

ACU welcomes more than **250** students from our partner universities each year through our learning abroad programs.

International enrolments by region



International enrolments by course level

| Undergraduate | 69% | 2,965 |
|---------------|-----|-------|
| Postgraduate | 18% | 790 |
| Non-award | 13% | 557 |

Staff

Total staff FTE 2020

2,365

Academic **48%** 1,127 Professional **52%** 1,238

Staff FTE by appointment term

Full-time **64%** 1,511

Fractional full-time 14% 329

Casual **22%** 525

Staff FTE by state

| by Stat | | |
|---------|------|-----|
| ACT | 4% | 99 |
| NSW | 38% | 907 |
| Qld | 21% | 498 |
| SA | 0.2% | 4 |
| Vic | 36% | 857 |

Academic staff FTE by faculty

| Academic Starr FTE by faculty | | | |
|-------------------------------|-----|------------|--|
| Education and arts | 24% | 269 | |
| Health sciences | 56% | 628 | |
| Law and business | 8% | 93 | |
| Theology and philosophy | 7% | 81 | |
| Others (not in faculty) | 5% | 57 | |
| | | | |

FTE: Full-Time Equivalent. Totals may not tally as figures are rounded to the nearest whole number.

Others (not in faculty) include senior academic appointments in executive management roles.

Student and graduate outcomes

A nurturing experience¹

★ ★ ★ ★ ★ Full-time employment
★ ★ ★ ★ ★ ★ Learner engagement
★ ★ ★ ★ ★ Skills development

Student and graduate success



120,475

Overall employment rate **95%**²

No 1

 $\begin{array}{l} Graduate\ full-time \\ employment\ in \\ Australia^2 \end{array}$

Graduate overall employment in Australia²

\$84,000Median salary

Median salary of ACU graduates employed full-time³



¹ The Good Universities Guide 2022

² Graduate Outcomes Survey – Longitudinal 2021, fulltime and overall employment for domestic undergraduate students

³ Graduate Outcomes Survey-Longitudinal 2021, mediumterm outcomes, median salary for all domestic graduates

Research

Research excellence at ACU

ACU's research institutes boast internationally renowned scholars and produce world-leading research in our areas of priority.

Benchmarked against the best institutions in the world, our impact is growing as we are recognised as a leader in a range of subject specialisations.

Globally, we are:

- 22nd in sport science1
- 18th for nursing and 7th in Australia²
- · Top 50 universities for education and 3rd in Australia²
- Top 200 universities for law²
- Top 150 universities for psychology²

Research income 2020 (\$'000)

| Australian competitive grants | 3,578 |
|--------------------------------------|-------|
| Other public sector research funding | 926 |
| Industry and other R&D funding | 2,031 |
| Total HERDC Income | 6,535 |

| Research output 2020 | | |
|------------------------|-----|--|
| Journal articles (C1) | 327 | |
| Book chapters (B1) | 39 | |
| Books (A1) | 10 | |
| Conference papers (E1) | 2 | |

¹ Academic Ranking of World University Ranking of Sport Science Schools and Department 2020

² Shanghai Ranking, Global Ranking of Academic Subjects 2021

Finances

| Financial | performance | (\$'000) |
|------------------|-------------|----------|
|------------------|-------------|----------|

| | 2020 | 5018 |
|---------------------------|-----------|-----------|
| Total income | 555,205 | 556,094 |
| Total expenses | (523,831) | (511,060) |
| NT . 1. C .1 . 1 | 31,374 | 45,034 |
| Net result for the period | 01,071 | , |
| Financial highlights | , - | , |
| | , - | 2019 |
| | (\$'000) | , |

 Other operating revenue
 121,591
 132,739

 Finance income
 7,066
 6,391

 Salary cash expenses
 (338,180)
 (322,146)

 Non-salary cash expenses
 (133,117)
 (136,462)

 Non-cash expenses
 (52,534)
 (52,454)

Financial position (\$'000)

| rindricial position (\$ 000) | | | |
|------------------------------|-----------|-----------|--|
| | 2020 | 2019 | |
| Total assets | 1,228,640 | 1,122,233 | |
| Total liabilities | (478,781) | (416,442) | |
| Net assets | 749,859 | 705,791 | |

| Net assets | 749,859 | 705,791 |
|----------------------|---------|---------|
| Financial ratios | | |
| | 2020 | 2019 |
| Net result margin | 5.7% | 8.1% |
| Interest cover ratio | 7.8 | 9.0 |
| Gearing | 5.0% | 7.0% |

World university rankings

A world-class university

Top 2%

We're ranked in the **top two per cent** of all universities worldwide¹, with rankings in *Times Higher Education* (*THE*) World University Rankings, Academic Ranking of World Universities and QS World University Rankings.

Top 10

We're one of the most significant Catholic universities in the world, ranked in the **top 10** among Catholic universities, globally².

Top 40

We're recognised as one of the world's top young universities, ranked **39** globally³.

Top **60**

We're recognised as making a positive impact on the local and international community, ranked **54** globally⁴.

¹THE World University Rankings 2022. Percentage calculated as ACU's world rank as a proportion of the total number of universities in the world.

² International Federation of Catholic Universities members ranked in THE World University Rankings 2022.

³ THE Young University Rankings 2022

⁴ THE Impact Rankings 2021

About ACU

An ACU education builds on the Catholic understanding of faith and reason working together in pursuit of knowledge and promotion of human dignity and the common good.

An ACU education seeks to transform lives and communities. Students are challenged to look beyond the classroom, solve real world problems, develop their own search for meaning, and cultivate strong professional ethics. They are invited to stand up for people in need and causes that matter.

ACU is open to all. As is common with great Catholic institutions the world over, the university is inclusive and supportive of everyone, every day – regardless of their faith or tradition.

ACU is a young university making a serious impact. The university has seven campuses around Australia and a campus in Rome, Italy.

Opportunities for personal and professional growth are critical to ACU. This is a university of service – so much so that it is built into the curricula. All ACU courses offer work placements, internships, or volunteering opportunities.

ABN 15 050 192 660 CRICOS registered provider: 00004G

The university reserves the right to amend, cancel or otherwise modify the content without notice. Student and staff figures are based on annual submissions to the Department of Education, Skills and Employment.

This publication was produced by the Office of Planning and Strategic Management.